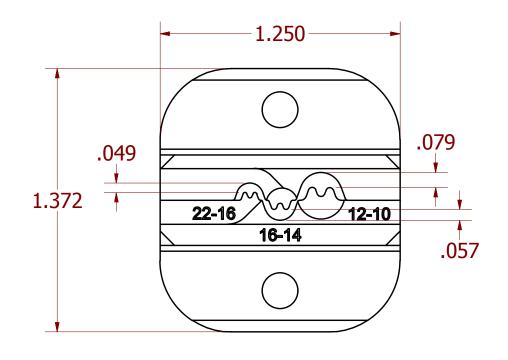
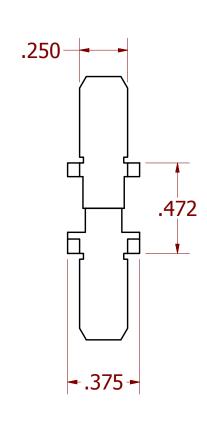
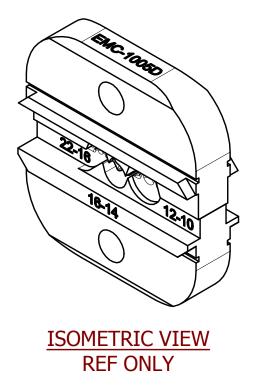
USERS MUST ASSURE THEY ARE USING THE CORRECT REVISION.

		REVISIONS										
REV	ECO NO.	DESCRIPTION	BY	DATE	APP'D BY	DATE						
1		ORIGINAL RELEASE	K. KOONS	5/23/2016								







## UNCONTROLLED DOCUMENT WILL NOT BE UPDATED

DIMENSIONS IN INCHES - UNLESS OTHERWISE SPECIFIED

12-10 CAVITY = G741

16-14 CAVITY = G740

22-16 CAVITY = G739

**NOTES:** 

	MATERIAL	ITEM	ITEM PART NO.		QTY.	Y. DESCRIPTION / REMARKS		
	NA	CHK'D.	DATE 2/26/2015  DATE 2/26/2015  DATE 2/26/2015			DANIELS MANUFACTURING CO ORLANDO, FLORIDA CAGE 11851	)RP.	
RESTRICTED & CONFIDENTIAL	HEAT TREAT		NOTE:  THIS DRAWING IS AN OUTLINE DRAWING OF THE RESPECTIVE DMC PART NUMBER INDICATED. ACTUAL DMC PART NUMBER IS CAD PART NUMBER WITHOUT THE "-ENV" SUFFIX			DIE SET		
CONFIDENTIAL PROPERTY OF DANIELS MANUFACTURING CORP. NOT TO BE DISCLOSED TO OTHERS. REPRODUCTION OR USED FOR ANY OTHER PURPOSE EXCEPT AS AUTHORIZED IN WRITING BY DANIELS MANUFACTURING. MUST BE RETURNED TO DANIELS MANUFACTURING CORP. ON COMPLETION OF ORDER OR PURPOSES FOR WHICH LENT.	NA	DRAWIN DN						
CREATED FROM AN INVENTOR MODEL. CHANGES MUST BE REFLECTED IN THE 3D PART	FINISH	PART I			2:1		OF 1	
DO NOT SCALE DRAWING	NA	11				EMC-1005D	REV.	